# **UC Irvine**

# **UC Irvine Previously Published Works**

## **Title**

Evaluating the massive underreporting and undertesting of COVID-19 cases in multiple global epicenters

## **Permalink**

https://escholarship.org/uc/item/9mh322gh

# **Journal**

Pulmonology, 27(2)

## **ISSN**

2531-0429

#### **Authors**

Lau, Hien Khosrawipour, Tanja Kocbach, Piotr et al.

# **Publication Date**

2021-03-01

#### DOI

10.1016/j.pulmoe.2020.05.015

Peer reviewed



Since January 2020 Elsevier has created a COVID-19 resource centre with free information in English and Mandarin on the novel coronavirus COVID-19. The COVID-19 resource centre is hosted on Elsevier Connect, the company's public news and information website.

Elsevier hereby grants permission to make all its COVID-19-related research that is available on the COVID-19 resource centre - including this research content - immediately available in PubMed Central and other publicly funded repositories, such as the WHO COVID database with rights for unrestricted research re-use and analyses in any form or by any means with acknowledgement of the original source. These permissions are granted for free by Elsevier for as long as the COVID-19 resource centre remains active.

#### +Model PULMOE-1502; No. of Pages 6

# **ARTICLE IN PRESS**

Pulmonol. 2020;xxx(xx):xxx-xxx



# **PULMONOLOGY**



www.journalpulmonology.org

#### ORIGINAL ARTICLE

# Evaluating the massive underreporting and undertesting of COVID-19 cases in multiple global epicenters

H. Lau<sup>a,1</sup>, T. Khosrawipour<sup>a,b,\*,1</sup>, P. Kocbach<sup>c</sup>, H. Ichii<sup>a</sup>, J. Bania<sup>d</sup>, V. Khosrawipour<sup>a,d</sup>

- <sup>a</sup> Department of Surgery, University of California Irvine, Orange, CA 92868, USA
- <sup>b</sup> Department of Surgery (A), University-Hospital Düsseldorf, Heinrich-Heine University, 40225 Düsseldorf, Germany
- <sup>c</sup> Division of Infectious diseases, University of Warmia and Mazury, 10-561 Olszytn, Poland
- <sup>d</sup> Department of Food Hygiene and Consumer Health Protection, Wroclaw University of Environmental and Life Sciences, 50-375 Wroclaw, Poland

Received 18 April 2020; accepted 25 May 2020

#### **KEYWORDS**

Pandemic; Death; Rate; Mortality; COVID-19:

Spread

#### Abstract

*Background*: With continuous global COVID-19 outbreak, differing case numbers and mortality rates are observed. While actual case numbers appear vague, mortality numbers related to COVID-19 seem more precise. In this study, we used the mortality rate as the main indicator to evaluate the extent of underreporting and underdetection of COVID-19 cases.

Methods: We have analyzed all available data provided by the World Health Organization on the development of international COVID-19 cases and mortality numbers on March 17th, 2020. A crude case-fatality risk (cCFR) and adjusted case-fatality risk (aCFR) was calculated for China, South Korea, Japan, Italy, France, Spain, Germany, Iran and the United States. Additionally, a fold-change (FC) was derived for each country.

Results: The highest aCFR and FC were detected for Spain. Based on their FC values, an extremely high number of undetected COVID-19 cases was displayed in France, the United States, Italy and Spain. For these countries, our findings indicate a detection rate of only 1–2% of total actual COVID-19 cases.

Conclusions: Due to limited testing capacities, mortality numbers may serve as a better indicator for COVID-19 case spread in many countries. Our data indicate that countries like France, Italy, the United States, Iran and Spain have extremely high numbers of undetected and underreported cases. Differences in testing availability and capacity, containment as well as overall health care and medical infrastructure result in significantly different mortality rates and COVID-19 case numbers for each respective country.

© 2020 Sociedade Portuguesa de Pneumologia. Published by Elsevier España, S.L.U. This is an open access article under the CC BY-NC-ND license (http://creativecommons.org/licenses/by-nc-nd/4.0/).

E-mail address: tkhosrawipour@gmail.com (T. Khosrawipour).

https://doi.org/10.1016/j.pulmoe.2020.05.015

2531-0437/© 2020 Sociedade Portuguesa de Pneumologia. Published by Elsevier España, S.L.U. This is an open access article under the CC BY-NC-ND license (http://creativecommons.org/licenses/by-nc-nd/4.0/).

Please cite this article in press as: Lau H, et al. Pulmonol. 2020. https://doi.org/10.1016/j.pulmoe.2020.05.015

<sup>\*</sup> Corresponding author.

<sup>&</sup>lt;sup>1</sup> Both authors equally contributed.

2 H. Lau et al.

#### Introduction

Amid the current COVID-19 pandemic, a continuous rise in mortality rates has been observed. At the same time, concerns have been voiced that COVID-19 testing has been insufficient and that many countries either lack testing kits and infrastructure, fear associated expenses or that cultural factors may impede virus' detection. 1-4 Once patients are hospitalized, their symptoms are described as flu-like, and their condition often deteriorates and results in death. Prior to a death occurrence, testing is often performed to rule out or confirm a COVID-19 related death. While some countries exhibit such restrictive approaches, others have implemented various measures to contain the virus e.g. social distancing, self-quarantine and lockdown. These measures can also potentially influence the testing procedure. Therefore, to get a better understanding of the spread of the virus in each country, this study compares total reported case numbers for each respective country with total COVID-19 related death numbers. If COVID-19 related mortality remains relatively constant within a certain margin, then this may give a much better estimate of virus spread than the case numbers reported. This study, therefore, aims to assess the extent of COVID-19 undertesting and underreporting based on reported and estimated mortality per case in multiple global epicenters, including China, South Korea, Japan, Italy, France, Spain, Germany, Iran and the United States. 5,6

## Materials and methods

#### **Data sources**

#### Confirmed COVID-19 cases

The total number of confirmed COVID-19 cases and related deaths for Asia (China, South Korea, Japan), Europe (Italy, France, Spain, Germany), Iran and the United States were sourced from the COVID-19 situation reports made publicly available by the World Health Organization (WHO) on January 20th, 2020. The present study used data reported by the WHO on March 3rd, 2020 and March 17th, 2020 (Fig. 1).<sup>7</sup>

#### Outcome measures and statistical analysis

#### Case-fatality risks of COVID-19

The crude case-fatality risk (cCFR) of COVID-19 infections on March 17th, 2020 was calculated by dividing the total number of deaths on March 17th, 2020 by the total number of confirmed cases on March 17th, 2020 for each respective country. B-10 However, it is important to note that deceased patients were typically infected 14 days prior to death occurrence. Therefore, we must consider the time lag between infection and death when calculating an adjusted CFR. For this purpose, we compared the total reported death numbers with confirmed COVID-19 cases tested 14 days prior.

Thus, adjusted CFR (aCFR) for each country at date t, accounting for time lags to death, was calculated as follows (Fig. 1)<sup>6</sup>:

$$aCFR_t (country) = \frac{total \ deaths_t (country)}{total \ confirmed \ cases_{t-14 \, days} (country)}$$

# Total number of COVID-19 cases, crude case-fatality risks (cCFR) and adjusted case-fatality risks (aCFR)

Total COVID-19 cases at date t were calculated using the cCFR for each respective country according to the equations below:

```
\begin{aligned} & \text{cCFR-adjusted total cases}_t \left( \text{country} \right) = \\ & \text{total reported cases}_t \left( \text{country} \right) \cdot \\ & & \text{cCFR}_t \left( \text{country} \right) \\ \hline & & \text{cCFR}_t \left( \text{country with the lowest cCFR} \right) \end{aligned}
```

On March 17th, 2020, the cCFR for Germany was the lowest among all investigated countries in the study (0.22%;95% CI: 0.13%–0.37%). This number was used as a benchmark to calculate total COVID-19 cases in other countries. However, the calculated cCFR was not adjusted to the previously described 14-day shift. Adjusted total COVID-19 cases at date *t* were also calculated. For this purpose, we used the aCFR value for Germany and South Korea. South Korea had the lowest aCFR with 1.68% (95% confidence interval, (CI): 1.36%–2.09%). aCFR values of both countries were used as a benchmark to calculate adjusted total COVID-19 cases in other countries:

```
\begin{aligned} & \text{aCFR-adjusted total cases}_t \left( \text{country} \right) = \\ & \text{total reported cases}_t \left( \text{country} \right) \cdot \\ & & \text{aCFR}_t \left( \text{country} \right) \\ & & \text{aCFR}_t \left( \text{country with the lowest aCFR} \right) \end{aligned}
```

The Wilson score interval method was used to calculate cCFR and aCFR at a 95% CI. <sup>5,6</sup> To assess the extent of underreporting and undertesting, we compared adjusted total cases to total reported cases in all countries. This number presents the demonstrated fold change for these countries. Of all countries, the aCFR of South Korea was the lowest on March 17th, 2020 and thus, it was used to calculate the adjusted total COVID-19 cases for the other investigated countries:

$$\mathsf{Fold} \ \ \mathsf{change}_t \, (\mathsf{country}) = \frac{\mathsf{adjusted} \ \ \mathsf{total} \ \ \ \mathsf{cases}_t \, (\mathsf{country})}{\mathsf{total} \ \ \mathsf{reported} \ \ \mathsf{cases}_t \, (\mathsf{country})}$$

All statistical analyses were performed using IBM SPSS Statistics (SPSS Inc., version 25).

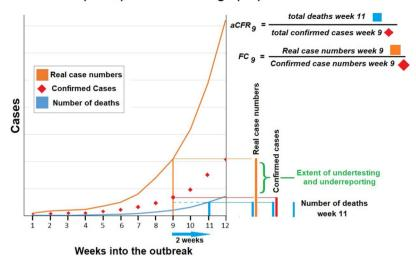
#### **Results**

# COVID-19 case-fatality risks

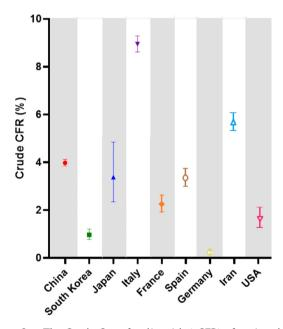
#### Crude case-fatality

Crude case-fatality risks (cCFR) vary between 0.22% and 8.95%. Countries can be grouped into 3 distinct cohorts

## Model for calculating the adjusted case fatality risk (aCFR) and Fold Change (FC) at week 9



**Figure 1** Model demonstrating adjusted case fatality risk and fold change at week 9 of the COVID-19 outbreak. Case fatality risk may surpass 100% if death tolls are higher than confirmed cases 14 days prior.



**Figure 2** The Crude Case-fatality risk (cCFR) of major global COVID-19 epicenters (in percent); cCFR varies with numbers >2% (South Korea and US) and <8% (Italy). cCFR values are presented at a 95% CI.

according to cCFR values of 1% (cohort 1), 1%–3% (cohort 2) and above 3% (cohort 3). South Korea and Germany are in cohort 1, with rates of 0.97% and 0.22%, respectively.

The second cohort displays a higher cCFR (1%-3%) and includes countries like France (2.25%) and the United States (1.66%). Finally, the third cohort shows the highest cCFR values and ranges from 3.38% to 8.95%. cCFR values are demonstrated in Fig. 2 and summarized in Table 1 with corresponding 95% CI values.

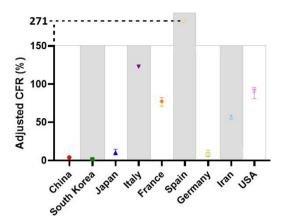
Table 1	Crude case-fatality risk (cCFR) values in percent
(%).	

Cohorts	cCFR value	95% CI
Cohort 1		
South Korea	0.97	0.78-1.21
Germany	0.22	0.13-0.37
Cohort 2		
France	2.25	1.92-2.64
United States	1.66	1.28-2.13
Cohort 3		
China	3.98	3.85-4.12
Japan	3.38	2.35-4.84
Italy	8.95	8.62-9.29
Spain	3.36	3.01-3.75
Iran	5.69	5.33-6.07

#### Time adjusted case-fatality risks (aCFR)

After adjusting the case-fatality risks (aCFR) for a median time lag of 14 days from first symptom onset to death occurrence, we see an increase in numbers from cCFR to aCFR. This increase is significant for all countries. The mean additive increase from cCFR to aCFR was +68% points. Investigated countries are again divided into three distinct cohorts according to aCFR values: aCFR < 10% (cohort 1), 10–50% (cohort 2), >50% (cohort 3). The first cohort includes South Korea, China and Germany with aCFR values of 1.68%, 4.02% and 8.28%, respectively. The second cohort only includes Japan with aCFR at 10.45%. The third cohort is the largest and its values range from 56.83% to 271.05% (see Fig. 3 and Table 2).

4 H. Lau et al.



**Figure 3** Adjusted Case-fatality risk (aCFR) of major global COVID-19 epicenters (in percent); aCFR varies substantially with numbers <10% (Germany and South Korea) and >200%, even exiting the scale (see Spain). aCFR is presented at a 95% CI which is negligible due to the size of the scale.

# Estimating total COVID-19 cases and crude case-fatality risks (cCFR)

When estimating the real total amount of COVID-19 cases using the cCFR value of Germany as the standard, a considerable increase in COVID-19 case numbers compared to total reported cases is observed. Based on these calculations, we estimated the following numbers for investigated countries. All data is presented as reported vs. estimated cases in Table 3 (Fig. 4).

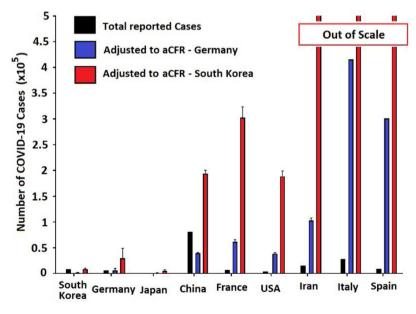
# Adjusting numbers to aCFR of Germany and South Korea Total COVID-19 cases were again estimated based on aCFR for Germany and South Korea. Doing so, we observed that estimated numbers were lower than when cCFR was used. This is true for all investigated countries (Fig. 5).

Table 2	Time adjusted case-fatality risks (aCFR) values in
percent (	%).

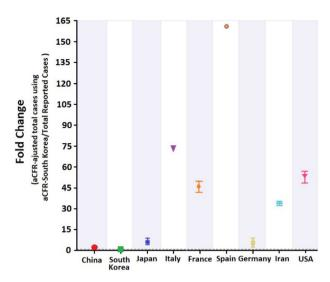
Cohorts	aCFR value	95% CI
Cohort 1		
South Korea	1.68	1.36-2.09
China	4.02	3.89-4.16
Germany	8.28	4.90-13.65
Cohort 2		
Japan	10.45	7.33-14.69
Cohort 3		
Iran	56.83	54.31-59.31
France	77.49	71.06-82.83
United States	90.63	81.02-95.63
Italy	122.94	Not available
Spain	271.05	Not available

**Table 3** Estimating total COVID-19 cases and crude case-fatality risks (cCFR).

Countries	Reported cases	Estimated cases
Asia		
China	$8.1 \times 10^4$	$1.5 \times 10^6$
South Korea	$8.3 \times 10^3$	$3.8 \times 10^4$
Japan	$8.3\times10^2$	10 <sup>4</sup>
Europe and Iran		
Italy	$2.8\times10^4$	$1.2 \times 10^6$
France	$6.6\times10^3$	$6.8 \times 10^4$
Spain	$9.2 \times 10^3$	1.4 x10 <sup>5</sup>
Iran	$1.5\times10^4$	$4 \times 10^5$
United States		
United States	$3.5\times10^3$	$2.68\times10^4$



**Figure 4** Reported (black) and estimated COVID-19 case numbers in global epicenters. Estimations were based on reported COVID-19 deaths and aCFR value for Germany (blue) and South Korea (red). Estimated case numbers for Iran, Italy and Spain exit the scale after adjusting to values from South Korean (aCFR).



**Figure 5** Estimating the extent of undertesting and underreporting of COVID-19 cases in each country. Fold change is highest for Spain, followed by Italy and the United States.

# Estimation of underreporting and underdetecting demonstrated by fold change

Fold change as an indicator for underreporting and underdetecting displays a wide range of values between 5 until 161. The investigated countries can be grouped into 3 cohorts according to their fold change: 0-<5 (cohort 1), 5-10 (cohort 2) and >10 (cohort 3). The first cohort includes China (2.4) and Germany (4.9). The second cohort includes Japan (6.2). The third cohort includes

Iran (33.8), France (46), the United States (53.8), Italy (73) and Spain (161) (see Fig. 5).

#### Discussion

When analyzing reported death numbers, it becomes apparent that the quality of data on reported case numbers is very heterogenous. Calculated fold change indicates that in some emerging COVID-19 epicenters, (USA CF: 54, Italy: 57 and Spain CF: 161), less than 2 percent of COVID-19 cases were subjected to testing and consequently reported. This data is very concerning and points to extreme undertesting and underreporting. While these numbers may appear extraordinarily high for some epicenters, they may indicate a potentially overwhelmed and exhausted medical system or insufficient medical coverage. This lack of adequate medical services may further increase overall mortality. Impaired medical services can be assumed in countries like Italy, Spain and the United States with constant reports of overwhelmed medical facilities. Quality, quantity and capacity of healthcare systems substantially contribute to the successful management of hospitalized patients and can reduce mortality rates. However, it is very challenging to compare different healthcare systems with respect to COVID-19 mortality rates. While we know that healthcare plays a major role in this pandemic, it is not possible to quantify its effect on current mortality rates.

In fact, there is a wide range of factors that may play a significant role in total case numbers like extent, use and safety measures in public transportation, population

density, access and quality of health system (quality and quantity/capacity), local temperature and humidity factors, cultural and religious practices, and how media presents the urgency of this immediate health threat. Our findings show that COVID-19 testing has been insufficient, and that many countries either lack testing resources, e.g. test kits and personnel, or fear associated costs. While CFR values for Germany and South Korea are probably close to actual mortality rates, this is not the case for most global epicenters in the third cohort. 12 Containment measures such as isolation, quarantine, lockdown and social distancing are highly effective<sup>13,14</sup> in reducing virus' spread, yet they should be utilized in a meaningful manner. At this point, it remains unclear whether curfew policies, as implemented in Italy, France and Spain, can potentially minimize the damage imposed by inadequate testing and insufficient follow-up of infected cases. Moreover, it further remains unclear how long a general unspecific curfew can be maintained. The repercussions of inadequate testing and follow-up of infected cases remain a key aspect in the fight against global COVID-19 spread. This is especially important because developing countries with immense populations such as India and Pakistan lack adequate testing infrastructure and may heavily depend on the efficacy of curfew measures. The quality of the provided data is one of the limitations of this study, since currently, different data sources on COVID-19 case numbers and deaths are available. Even though COVID-19 case numbers depend on testing efforts, and mortality rates depend on the local definition of a COVID-19 related deaths, there are still discrepancies in national reported cases numbers vs. WHO reported cases vs. case numbers provided by the Johns Hopkins University. Additionally, we increasingly observe retrospective corrections of COVID-19 related deaths in countries. Interestingly, we now receive reports of sudden increases in mortality numbers which are supposedly not COVID-19 related, yet no further explanation for this increase is provided. For most of these deaths, unspecific pneumonia is listed as the primary cause of death.

#### Conclusion

Our data support concerns about massively insufficient testing in many global COVID-19 epicenters compared to Germany and South Korea. If we assume that mortality rates are roughly stable, COVID-19 related mortality numbers might serve as a better indicator than case numbers to grasp the extent of COVID-19 spread. However, it is important to note that COVID-19 related mortalities typically occur 14 days after infection.

#### Ethics statement

No ethical approval was required for this study.

#### **Author contribution**

HL: data acquisition, data interpretation, final analysis, drafting of the manuscript, final approval for publication. Hlau2@uci.edu.

6 H. Lau et al.

TK: data acquisition, analysis and interpretation, drafting of the manuscript, final approval for publication. tkhosrawipour@gmail.com.

PK: data interpretation, drafting of the manuscript, final approval for publication. Piotr.kocbach@uwm.edu.pl.

HI: data interpretation, drafting of the manuscript, statistical analyses. hichii@uci.edu.

JB: data interpretation, critical revision for important intellectual content, final approval for publication. Jacek.bania@upwr.edu.pl.

VK: data interpretation, conception and design of the work, critical revision for important intellectual content, final approval for publication. veriakhosrawipour@yahoo.de.

#### **Funding**

The authors did not receive any funding for this study.

#### Conflicts of interest

The authors have declared no conflicts of interest.

#### Availability of data and materials

The datasets used and/or analyzed during the current study are available from the corresponding author upon reasonable request.

#### References

- Lau H, Khosrawipour V, Kocbach P, Mikolajczyk A, Ichii H, Schubert J, et al. Internationally lost COVID-19 cases. J Microbiol Immunol Infect. 2020, http://dx.doi.org/ 10.1016/j.jmii.2020.03.013.
- Salathé M, Althaus CL, Neher R, Stringhini S, Hodcroft E, Fellay J, et al. COVID-19 epidemic in Switzerland: on the importance of testing, contact tracing and isolation. Swiss Med Wkly. 2020, http://dx.doi.org/10.4414/smw.2020.20225.

- 3. Fisher D, Wilder-Smith A. The global community needs to swiftly ramp up the response to contain COVID-19. Lancet. 2020, http://dx.doi.org/10.1016/S0140-6736(20)30679-6.
- Wilder-Smith A, Chiew CJ, Lee VJ. Can we contain the COVID-19 outbreak with the same measures as for SARS? Lancet Infect Dis. 2020, http://dx.doi.org/10.1016/S1473-3099(20)30129-8.
- Wilson N, Kvalsvig A, Telfar Barnard L, Baker MG. Casefatality estimates for COVID-19 calculated by using a lag time for fatality. Emerg Infect Dis. 2020, http://dx.doi.org/ 10.3201/eid2606.200320.
- Ghani AC, Donnelly CA, Cox DR, Griffin JT, Fraser C, Lam TH, et al. Methods for estimating the case fatality ratio for a novel, Emerging Infectious Disease. Am J Epidemiol. 2005;162:479–86.
- World Health Organization. Coronavirus disease 2019 (COVID-19) situation report. https://www.who.int/emergencies/ diseases/novel-coronavirus-2019/situation-reports [accessed 19.03.20].
- Mizumoto K, Chowell G. Estimating risk for death from 2019 novel coronavirus disease, China January–February 2020. Emerg Infect Dis. 2020, http://dx.doi.org/10.3201/eid2606.200233.
- Kelly H, Cowling BJ. Case fatality: rate, ratio, or risk? Epidemiology. 2013;24:622-3, http://dx.doi.org/10.1097/ EDE.0b013e318296c2b6.
- Nishiura H. Case fatality ratio of pandemic influenza. Lancet Infect Dis. 2010;10:443-4, http://dx.doi.org/10.1016/ \$1473-3099(10)70120-1.
- 11. Wang W, Tang J, Wei F. Updated understanding of the outbreak of 2019 novel coronavirus (2019-nCoV) in Wuhan, China. J Med Virol. 2020;92:441-7.
- Liu Y, Gayle AA, Wilder-Smith A, Rocklöv J. The reproductive number of COVID-19 is higher compared to SARS coronavirus. J Travel Med. 2020, http://dx.doi.org/10.1093/jtm/taaa021.
- Lau H, Khosrawipour V, Kocbach P, Mikolajczyk A, Schubert J, Bania J, et al. The positive impact of lockdown in Wuhan on containing the COVID-19 outbreak in China. J Travel Med. 2020, http://dx.doi.org/10.1093/jtm/taaa037.
- Wilder-Smith A, Freedman DO. Isolation, quarantine, social distancing and community containment: pivotal role for old-style public health measures in the novel coronavirus (2019-nCoV) outbreak. J Travel Med. 2020, http://dx.doi. org/10.1093/jtm/taaa020.