Lawrence Berkeley National Laboratory

LBL Publications

Title

Picosecond Response of the Quasiparticle Current in Superconducting Tunnel Junctions

Permalink

https://escholarship.org/uc/item/9j19s70v

Authors

Verghese, S. Karadi, C. Mears, C.A. et al.

Publication Date

1993-08-01



Lawrence Berkeley Laboratory

UNIVERSITY OF CALIFORNIA


Materials Sciences Division

Presented at the Twentieth International Conference on Low Temperature Physics, Eugene, OR, August 4–11, 1993, and to be published in the Proceedings

Picosecond Response of the Quasiparticle Current in Superconducting Tunnel Junctions

S. Verghese, C. Karadi, C.A. Mears, J.O. Orenstein, P.L. Richards, and A.T. Barfknecht

August 1993



Prepared for the U.S. Department of Energy under Contract Number DE-AC03-76SF00098

Does Not

B]da. 50 L.

Copy 1

DISCLAIMER

This document was prepared as an account of work sponsored by the United States Government. Neither the United States Government nor any agency thereof, nor The Regents of the University of California, nor any of their employees, makes any warranty, express or implied, or assumes any legal liability or responsibility for the accuracy, completeness, or usefulness of any information, apparatus, product, or process disclosed, or represents that its use would not infringe privately owned rights. Reference herein to any specific commercial product, process, or service by its trade name, trademark, manufacturer, or otherwise, does not necessarily constitute or imply its endorsement, recommendation, or favoring by the United States Government or any agency thereof, or The Regents of the University of California. The views and opinions of authors expressed herein do not necessarily state or reflect those of the United States Government or any agency thereof or The Regents of the University of California and shall not be used for advertising or product endorsement pur-

Lawrence Berkeley Laboratory is an equal opportunity employer.

DISCLAIMER

This document was prepared as an account of work sponsored by the United States Government. While this document is believed to contain correct information, neither the United States Government nor any agency thereof, nor the Regents of the University of California, nor any of their employees, makes any warranty, express or implied, or assumes any legal responsibility for the accuracy, completeness, or usefulness of any information, apparatus, product, or process disclosed, or represents that its use would not infringe privately owned rights. Reference herein to any specific commercial product, process, or service by its trade name, trademark, manufacturer, or otherwise, does not necessarily constitute or imply its endorsement, recommendation, or favoring by the United States Government or any agency thereof, or the Regents of the University of California. The views and opinions of authors expressed herein do not necessarily state or reflect those of the United States Government or any agency thereof or the Regents of the University of California.

PICOSECOND RESPONSE OF THE QUASIPARTICLE CURRENT IN SUPERCONDUCTING TUNNEL JUNCTIONS

S. Verghese, C. Karadi, C. A. Mearst, J. O. Orenstein and P. L. Richardsa* and A. T. Barfknechtb

^aDepartment of Physics, University of California and Materials Sciences Division, Lawrence Berkeley Laboratory, Berkeley, CA 94720, USA.

^bConductus Inc., Sunnyvale CA 94086, USA

We have investigated the response of the quasiparticle tunneling currents in superconductor-insulator-superconductor (SIS) junctions to picosecond electrical pulses.

1. INTRODUCTION

The quasiparticle tunneling rent in superconductor-insulator-superconductor (SIS) junctions has been exploited in a class of ultrasensitive high-frequency devices such as mixers and video square-law detectors[1]. Previous workers have characterized the linear response of SIS junctions by using cw sources near 80 GHz[2, 3]. However, the broadband response near the threshold at $2\Delta - eV_0$ has not been studied. Here Δ is the superconducting gap parameter and V_o is the bias voltage across the junction. In this work, we have used picosecond electrical pulses to measure the broadband quasiparticle response of a Nb trilayer SIS junction. We measured the response by monitoring the DC current induced by interfering two electrical pulses at the junction, as a function of the time delay between them. The broad bandwidth of the electrical pulses was preserved by quasi-optical coupling to the SIS junction. The power in the electrical pulses was sufficiently high that they could be weakly coupled to the SIS junction via an impedance-mismatched antenna. Consequently, the resonant quasiparticle response was not significantly broadened by the radiation resistance of the antenna.

2. EXPERIMENTAL TECHNIQUE

The picosecond electrical pulses were generated by illuminating a silicon photoconducting switch at the terminals of a 300 μ m dipole antenna[4]. The silicon was ion-implanted twice at a dose of 10¹⁵ cm⁻² with energies of 100 keV and 200 keV. The antenna terminals have a $5 \mu m$ gap which was DC-biased between 10 V and 20 V for the present measurements. The photoconductor was excited with a Ti:sapphire laser operating at 800 nm with 100 fs pulses and an average power of 200 mW. The use of a high repetition rate (100 MHz) laser is critical to obtain an adequate ratio of signal to noise. The emitted electrical pulses are nearly single-cycle with a center frequency of approximately 180 GHz and a 3 dB bandwidth of 80 GHz.

Figure 1 is a schematic diagram of the interferometer used in these measurements. The pulses are generated from two separate antennas. The beam from each antenna is partially collimated by a 13 mm diameter sapphire hyperhemisphere and then further collimated by a 9 cm diameter f/1 parabolic mirror. The two beams are combined into one with a 200 μ m thick mylar beamsplitter. An f/3 parabolic mirror then focuses the combined beam through a 25 μ m thick polypropylene window on a liquid helium cryostat which houses the SIS junction. The SIS junction was fabricated at the terminals of a Nb planar logperiodic antenna which couples the quasi-optical electrical pulses to the junction. The SIS junction

^{*}This work was supported in part by the Director, Office of Energy Research, Office of Basic Energy Sciences, Materials Sciences Division of the U.S. Department of Energy under Contract No. DE-AC03-76SF00098, and by Conductus Inc. (for A.T.B.). † Presently at Lawrence Livermore National Laboratory.



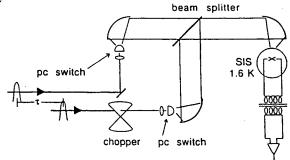


Figure 1. Schematic layout of the picosecond electrical pulse interferometer.

is a $2 \times 2 \,\mu m$ Nb/AlO_x/Nb trilayer with a critical current density of 5×10^3 A/cm², a capacitance of 200 fF, and a normal state resistance of $14 \,\Omega$. A magnetic field of about 100 G cancels the Cooper pair tunneling current and allows us to isolate the quasiparticle tunneling current.

3. RESULTS

In the first experiment, we reduced the intensity of the electrical pulses so that the induced DC current scaled linearly with RF power while still preserving an adequate ratio of signal to noise. In this regime, single photon absorption processes dominate much of the data. Figure 2a shows the average DC current induced by two electrical pulses of similar magnitude, plotted as a function of the time delay between them. The temperature of the liquid ⁴He bath was 4.2 K. Curves with bias voltage $V_{\rm o} < 2.6\,{\rm mV}$ are offset for clarity. A null in the data appears at zero ps since the electrical pulse reflecting off the mylar beamsplitter undergoes a 180° phase shift. The oscillations at longer delay times result from the coherent tunneling of quasiparticles across the junction. The amplitude Fourier transforms are shown in Fig. 2b. As V_0 is reduced from 2.6 mV, the resonance frequency $(2\Delta - eV_o)/\hbar$ is increased and the amplitude of low-frequency scillations is reduced while higher frequency oscillations persist. The small structure in the power spectra results from the slight frequency-dependence of the radiation pattern of the log-periodic antenna on the SIS junction.

In summary, the broadband response of the quasiparticle current in a SIS junction has been measured using picosecond electrical pulses. This

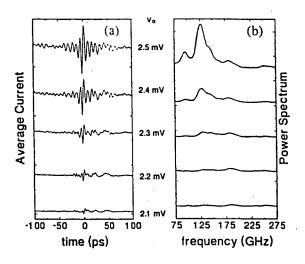


Figure 2. (a) Measured DC current induced in the junction by two incident picosecond electrical pulses which are separated by a time delay t. (b) Fourier transforms of the interference patterns.

work may have applications to characterizing optical interconnects between high-speed optoelectronics and superconducting circuits.

REFERENCES

- P. L. Richards and Q. Hu, Proc. IEEE, 60 (1989) 1233.
- Q. Hu, C. A. Mears, P. L. Richards and F. L. Lloyd, Phys. Rev. Lett., 64 (1990) 2945.
- A. H. Worsham, N. G. Ugras, D. Winkler, D. E. Prober, N. R. Erickson, P. F. Goldsmith, Phys. Rev. Lett., 67, (1991) 3034.
- M. van Exter, D. Grischkowsky, IEEE Trans. MTT, 38, (1991) 1684.

LAWRENCE BERKELEY LABORATORY UNIVERSITY OF CALIFORNIA TECHNICAL INFORMATION DEPARTMENT BERKELEY, CALIFORNIA 94720