# **Lawrence Berkeley National Laboratory**

## **LBL Publications**

#### **Title**

Beam Tube Vacuum in a Very Large Hadron Collider; Stage 1 VLHC

#### **Permalink**

https://escholarship.org/uc/item/3wc8029x

#### **Authors**

Pivi, M

Turner, W C

#### **Publication Date**

2001-04-01

### **Copyright Information**

This work is made available under the terms of a Creative Commons Attribution License, available at https://creativecommons.org/licenses/by/4.0/



# ERNEST ORLANDO LAWRENCE BERKELEY NATIONAL LABORATORY

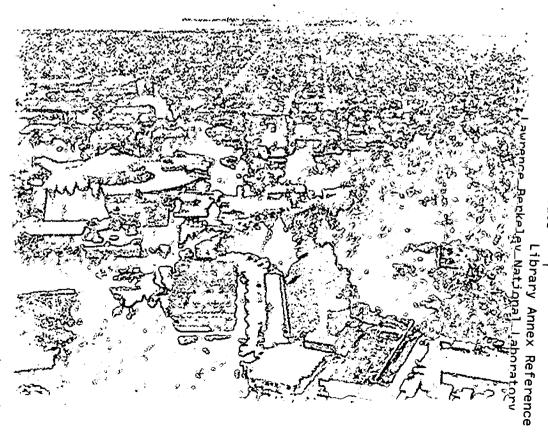
# Beam Tube Vacuum in a Very Large Hadron Collider; Stage 1 VLHC

M. Pivi and W.C. Turner

Accelerator and Fusion Research Division

April 2001

Prepared for the "Design Study for a Staged Very Large Hadron Collider" Fermilab-TM-2149



| Does Not | | Circulate

A MARINE WAS A SAME OF THE SAM

LBNL-4781

#### **DISCLAIMER**

This document was prepared as an account of work sponsored by the United States Government. While this document is believed to contain correct information, neither the United States Government nor any agency thereof, nor the Regents of the University of California, nor any of their employees, makes any warranty, express or implied, or assumes any legal responsibility for the accuracy, completeness, or usefulness of any information, apparatus, product, or process disclosed, or represents that its use would not infringe privately owned rights. Reference herein to any specific commercial product, process, or service by its trade name, trademark, manufacturer, or otherwise, does not necessarily constitute or imply its endorsement, recommendation, or favoring by the United States Government or any agency thereof, or the Regents of the University of California. The views and opinions of authors expressed herein do not necessarily state or reflect those of the United States Government or any agency thereof or the Regents of the University of California.

# Beam Tube Vacuum in a Very Large Hadron Collider; Stage 1 VLHC

M. Pivi and W.C. Turner

Accelerator and Fusion Research Division Ernest Orlando Lawrence Berkeley National Laboratory University of California Berkeley, California 94720

April 2001

#### Beam Tube Vacuum in a Very Large Hadron Collider; Stage 1 VLHC

M. Pivi and W.C. Turner
Accelerator and Fusion Research Division
Ernest Orlando Lawrence Berkeley National Laboratory
University of California
Berkeley, CA-94720

Prepared for "Design Study Report for a Very Large Hadron Collider", Fermilab, Chicago, IL 2001.

#### Abstract

Synchrotron radiation induced photodesorption in particle accelerators may lead to pressure rise and to beam-gas scattering losses, finally affecting the beam lifetime. We discuss the beam tube vacuum in the low field Stage 1 Very Large Hadron Collider VLHC. Since VLHC Stage 1 has a room temperature beam tube, a non-evaporable getter (NEG St101 strip) pumping system located inside a pumping antechamber, supplemented by lumped ion pumps for pumping methane is considered. A possible beam conditioning scenario is presented for reaching design intensity. The most important results are summarized in this paper. More detailed reports of the calculations will be presented at the PAC2001 Conference, Chicago, IL to be held in June 2001, and at the Snowmass Conference, CO, to be held on July 2001.

#### Introduction

In the present report the required pumping speed, a possible beam current conditioning scenario, and the beam-gas scattering lifetime are discussed for Stage 1 VLHC. A self-consistent calculation is performed assuming that the beam lifetime depends on the beam tube vacuum gas pressure and on the pp collision rate at two interaction points (IPs). The vacuum tube pressure, and therefore the beam-gas scattering lifetime, is a function of the beam intensity. The parameters necessary for evaluating the beam tube vacuum in the Stage 1 VLHC are shown in Tables 1 and 2. In Table 1,  $\tau_{pp}$  represents the proton lifetime determined by pp collisions at two IPs at the design luminosity  $10^{34}$  cm<sup>-2</sup>s<sup>-1</sup>, with the pp cross section assumed to be  $\sigma_{pp}$ =137 mb at 40 TeV cm.

Table 1. VLHC parameters for the low field Stage 1 VLHC

VLHC parameters	symbol	Stage1
beam energy	E, TeV	20
dipole field at 20 TeV	B, $T$	2
circumference	C, km	232
number of particles per bunch	$N_{ m b}$	$2.48 \times 10^{10}$
total beam current	I, mA	190
Luminosity	$L, cm^{-2}s^{-1}$	$1 \times 10^{34}$
beta function (aver.)	$\beta_{, m}$	233
normalized emittance	$\mathcal{E}_{n}$ , $\pi_{mm-mrad}$	1.67
vacuum chamber dimensions	r <sub>w</sub> , cm	0.9×1.5
beam tube temperature	$T_{w}$ , ${}^{o}K$	~294
pp collision IP lifetime	$\tau_{pp}$ hrs	93

Table2: Numerical values of parameters used in the evaluation

gas	$\sigma_{pj}$	$X_{oj}$	$\eta_{0\mathrm{j}}$	$\nu_{\rm j}$	Q <sub>j,tds</sub>
	(mb)	(gm/cm <sup>2</sup> )	(molec/ph.)		(nTorr-l/s-m)
$H_2$	104	63	6e-4	0.8	6.4
$CH_4$	628	47	8e-5	1.25	0.64
CO	960	38	2e-4	0.8	0.128
$CO_2$	1500	36	1.5e-3	0.8	0.128

#### Vacuum system for the Stage 1 VLHC

Photodesorbed gas is the dominant gas source in the beam tube, and the photon intensity,  $0.8 \times 10^{16}$  ph/m-sec, at design current, is the most important parameter for beam tube vacuum. The synchrotron radiation power in the Stage 1 VLHC, 0.033~W/m, can be absorbed by the room temperature beam tube and is low enough that active cooling is not needed.

In Stage 1 the beam-gas scattering lifetime is affected by two processes: (1) single proton-nuclear collisions leading to a lost proton and (2) multiple small angle proton-nuclear Coulomb collisions leading to an increase in emittance.

The luminosity loss rate  $\tau_g$  due to beam-gas scattering is related to the proton loss rate due to collisions with gas nuclei  $\tau_c$  and the emittance growth rate due to Coulomb scattering  $\tau_\epsilon$  [1], and is given by:

$$\frac{1}{\tau_g} = 7.2 \leftrightarrow 10^{-6} \qquad \sigma_{pj}(mb)\overline{P}_j(nTorr) + \frac{1.33 \leftrightarrow 10^{-6} \gamma \beta(m)}{cp(TeV)^2 \varepsilon_n(\pi \ mm - mrad)} \qquad \frac{A_j(gm)\overline{P}_j(nTorr)}{X_{0j}(gm/cm^2)}$$
(1)

where  $A_j$  is the gram molecular weight,  $\beta$  the average beta function 233 m, and  $\varepsilon_n$  the normalized emittance 1.67  $\pi$  mm-mrad [5], the proton collision cross section  $\sigma_{pj}$ , the radiation length  $X_{oj}$  and the initial photodesorption coefficient  $\eta_{0j}$  are listed in Table 2. For  $H_2O$   $\sigma_{pj}$ =644 mb,  $X_{oj}$ =36  $gm/cm^2$ . The first term in eq. (1) is twice the proton loss rate and the second term is the emittance growth rate. Beam-gas collisions will be negligible if  $\tau_g$  is much larger than the luminosity lifetime  $\tau_L$ . We will define the beam-gas scattering lifetime negligible when  $\tau_g >> 5\tau_L$ , with  $\tau_L = \tau_{pp}/2 = 46.5 \ hrs$ .

Once  $\tau_g = 5\tau_L = 232 \ hrs$  is fixed, we estimate the average beam tube gas pressure for each gas species taken separately, with the results given in Table 3. From Table 3, we can see that the CO scattering equivalent tube pressure should be less than 0.33 nTorr to reach  $\tau_e > 5\tau_L$ .

In addition to the degradation of luminosity lifetime, we have to consider the consequences of the beam-gas scattered beam power which can lead to undesirable heat loads and activation of storage ring components. We estimate the beam tube pressure that would result in a scattered beam power of  $0.1 \ W/m$ , corresponding to a typical limit for the global capacity of a cryogenic refrigeration plant. Results for each gas species are given in Table 3, where we can see that the pressure limiting factor is given by beam-gas scattering particle loss rather than the power loss.

In the low field Stage 1 VLHC, we will consider a distributed NEG strip plus lumped ion or cryo pump system in a pumping antechamber connected to the beam tube with long slots.

The non-evaporable getter concept, similar to LEP, is a relatively simple solution, a single NEG strip running inside the pumping antechamber, but needs activation, reconditioning and significant lumped pumping for methane. Since the critical energy for the Stage 1 VLHC is so

Table 3. Numerical bounds on beam tube pressure Stage 1, ambient room temperature equivalent pressure

gas	$\overline{P_j}$ (nTorr) $[\tau_g = 5\tau_L]$	P <sub>j</sub> (nTorr) [0.1 W/m]
$\overline{H_2}$	4	76.6
CH <sub>4</sub>	0.54	12.6
$H_2O$	0.45	12.3
CO	0.33	8
$CO_2$	0.2	5

low, 86 eV, high Z shielding (e.g. a layer of Pb) around the beam tube vacuum chamber is not needed.

We assume lumped ion pumps, with pumping speed S=100 l/s, are connected to the pumping antechamber at an axial interval of L=22.5 meters. The effective cylindrical diameter of the antechamber is 8.3cm. The pumping speed of the lumped ion pumps will be conductance limited by the beam tube and the antechamber, and the effective pumping speed for CH<sub>4</sub> is then  $S_{eff}$ -2.2 l/s-m. In our calculations a NEG St101 strip, supplemented by ion pumps for pumping methane, has been considered. The lumped ion pumps will contribute significantly to the overall cost of the vacuum system so it is desirable to look for ways to eliminate them. It has been suggested that NEG strips exposed to photo and secondary electrons may effectively pump methane [6]. Research and development is needed to evaluate this suggestion.

The dependence of the photodesorption yield, number of molecules desorbed per incident photon, for each species "j", with the normalized photon dose D in units of  $10^{20}$  ph/m, is given by:

$$\eta_j = \eta_{0j} D^{\nu_j} \tag{2}$$

where for practical use of the formula we have assumed a constant value of the photodesorption yield  $_{0j}$ , up to an integrated photon dose of  $\sim 10^{19} \, ph/m$  [7]. The photodesorption coefficients are key parameters for the beam tube vacuum in a storage ring. For the calculations in this paper the data given in Ref [2], obtained for in situ baked Al at a critical photon energy of 86 eV, have been fit with Eqn. 1. The inverse power dependence of the photodesorption yield on the photon dose implies the so called conditioning effect, or the decreasing photodesorption yield due to the removal of gas molecules from the near surface oxide layer with continued exposure to photons. As a result, the required pumping speed decreases in time as a function of the integrated current intensity. This can have implications for the frequency of NEG regeneration.

We will estimate the CO equivalent pumping speed necessary to achieve the vacuum pressure indicated in Table 3, within a reasonably short conditioning time. We may define as "reasonably short" equivalent to a few tenths of a year of operation, e.g. 0.3, when the machine is running at design beam intensity. An operational year is typically taken to be  $\sim 10^7 \, sec$ . Therefore, we estimate the CO equivalent pumping speed needed to reach  $\tau_g$ =5 $\tau_L$  by I\*t=158 A-hrs. In Fig. 1 the CO equivalent pumping speed S<sub>CO</sub> required to achieve a beam-gas scattering lifetime  $\tau_g$  is plotted as a function of the integrated current for  $\tau_g/\tau_L=0.01,\,0.03,\,0.1,\,0.3,\,1,\,3$  and 10. From Fig.1 we may conclude that a pumping speed S=32 l/s-m is required to reach a beam-gas scattering lifetime of  $\tau_g$ =5 $\tau_L$  after an integrated beam current I\*t=158 A-hrs for the Stage 1 VLHC. For more detailed calculation and formulae, see Ref. 1 and the future reports given in the abstract of this paper.

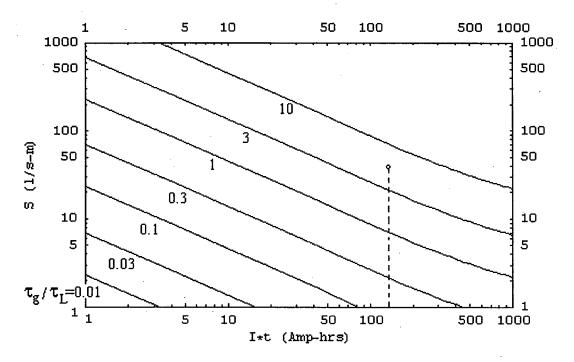


Fig.1. Pumping speed required, in Stage 1, to achieve a specified beam-gas scattering luminosity lifetime versus integrated current I\*t, from  $\tau_g/\tau_L$ =0.01 to 10, with  $\tau_L$ =46.5 hrs. Assuming a beam-gas scattering lifetime much larger than the luminosity lifetime,  $\tau_g/\tau_L$ =5, and I\*t=158 A-hrs (1/3 of a year of operation), the required pumping speed is  $S\sim32$  l/s-m, for H<sub>2</sub>, CO and CO<sub>2</sub>, while the required pumping speed for CH<sub>4</sub> is  $S\sim1.55$  l/s-m.

#### **Conditioning Scenario**

The conditioning effect will improve the beam lifetime which is itself then function of the integrated current intensity. We present here a possible conditioning scenario, for Stage 1 VLHC, where we increase the initially injected beam current from 50 mA up to 190 mA (nominal), in four steps. Our procedure is to inject the beam, firstly with increased current, then with current at nominal value, whenever the luminosity lifetime reaches  $\tau_L$ =46.5 hrs, corresponding to the design parameter value. The possible beam current program for our conditioning scenario is plotted in Fig. 2.

The beam lifetime  $\tau_b$  is related to the vacuum pressure and to the pp collision rate at the interaction point, and is defined as  $1/\tau_b=1/\tau_{pp}+1/\tau_g$ . In Fig. 3 the beam lifetime is shown as a function of time, for our conditioning scenario. The luminosity lifetime is then given by  $\tau_L=\tau_b/2$ .

The total beam tube vacuum gas pressure decreases as the surface is progressively cleaned, and is shown in Fig. 4 as the CO scattering equivalent pressure. The equivalent CO scattering pressure of gas species "j" is defined as:

$$P_{s,j} = P_j \frac{\sigma_j}{\sigma_{CO}} \tag{4}$$

and is also shown for each gas in Fig. 4. The CO scattering equivalent gas pressure of species "j" is equal to the partial CO gas pressure which would result in the same beam-gas scattering as the actual pressure of species "j". In this way the partial pressures in Fig. 4 can be compared on an equal footing as they effect the beam-gas scattering lifetime. We can see from Fig. 4 that CH<sub>4</sub> is the gas having the largest equivalent CO scattering pressure. The pumping speed of the NEG material decreases in time as the pumped gas molecules accumulate on the surface. For this reason we have taken into account, in our calculations, the pumping speed variation of the NEG

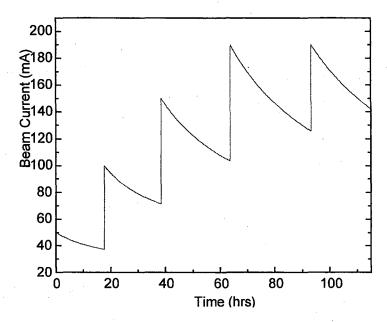


Fig.2. Beam current intensity possible scenario, during the conditioning period in the VLHC, Stage 1, increasing the current from 50 mA to 190 mA (nominal), in four steps.

St101 strip (30 mm wide, LEP type) as a function of the quantity of gas that has been pumped as given in Ref. [4]. Once the NEG surface saturates, a surface regeneration will be necessary to reestablish the maximum initial pumping speed. The surface pumping capacity for CO is  $10^{-4}$  Torr- $l/cm^2$  [3]. We therefore have to consider reconditioning the NEG after a total desorbed gas load of Q~3  $10^{-2}$  Torr-l/m [4]. As an example, after 200 hrs at the end of this initial conditioning scenario, the total CO and CO<sub>2</sub> gas amount pumped by the NEG is Q~2.5  $10^{-2}$  Torr-l/m, just below the gas load needed for reconditioning.

#### Beam scattered power at the interaction point

In addition to previous considerations on the beam tube vacuum issues for the VLHC, we have estimated the beam scattered power at the IP, as a result of the pp collisions, which is given by

$$P_{IP} = \sigma_{pp} L E \tag{5}$$

where L is the luminosity. The beam scattered power per beam is shown in Table 4, and compared to the LHC case.

#### References

- [1] W. Turner "Beam Tube Vacuum in Low Field and High Field Very Large Hadron Collider", LBNL-39482, UC414, presented at the Snowmass Conference, CO, October 1996.
- [2] J. Gomez-Goni, O. Gröbner and A.G. Mathewson "Exposure of a baked Al lined stainless steel chamber to photons", CERN, Vacuum Technical Note 94-10 pg. 9, AT-VA/JGG.
- [3] A. Chao and Tigner, "Handbook of Accelerator Physics and Engineering", pg.329
- [4] C. Benvenuti, "Molecular Surface pumping: the getter pumps", CAS CERN Accelerator School Vacuum Technology, CERN Yellow book, pg. 48.
- [5] W. Foster and al. "Staged VLHC Parameters List, version 2/23/01", private comunication, Fermilab, Chicago, IL, February 2001.
- [6] K. Kennedy, private communication, LBNL, Apr. 2001.
- [7] O. Gröbner, "Dynamic outgassing", CAS CERN Accelerator School Vacuum Technology, CERN Yellow book, pg. 130.

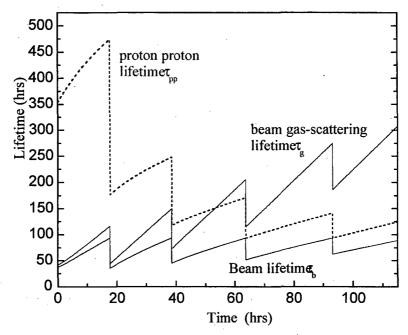


Fig.3. Beam lifetime, beam-gas scattering lifetime, proton-proton lifetime in this possible conditioning scenario.

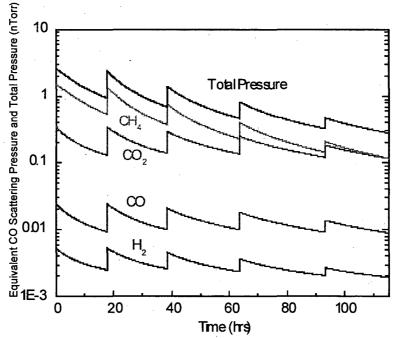


Fig. 4. Equivalent to CO scattering pressure and total pressure in this possible conditioning scenario.

Table 4. Beam scattered power per beam at the interaction point for Stage 1 and Stage 2 compared to the LHC, where  $\sigma_{pp}$  is the total, elastic plus inelastic, pp cross section.

	σ <sub>pp</sub> (mb)	L(cm <sup>-2</sup> s <sup>-1</sup> )	E <sub>beam</sub> (TeV)	P <sub>IP</sub> (kW)
LHC	120	10 <sup>34</sup>	7	1.3
VLHC Stage 1	136	$10^{34}$	20	4.3
VLHC Stage 2	178	2×10 <sup>34</sup>	87.5	50

Ernest Orlando Lawrence Berkeley National Laboratory One Gyglotron Road | Berkeley, Galifornia 94720